# P230H2/P250HE2

**EU Stage II Emissions Compliant** 



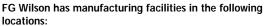
Output Ratings		
Generating Set Model	Prime*	Standby*
380-415V,50Hz	230.0 kVA	250.0 kVA
	184.0 kW	200.0 kW
480V, 60 Hz	240.0 kVA	265.0 kVA
	192.0 kW	212.0 kW

<sup>\*</sup> Refer to ratings definitions on page 4.
Ratings at 0.8 power factor.

Technical Data		
Engine Make & Model:	Perkins 13060	C-E87TAG4
Alternator Model:	LL5014H	
Base Frame Type:	Heavy Duty Fa	abricated Steel
Circuit Breaker Type:	3 Pole MCCB	
Frequency:	50 Hz	60 Hz
Engine Speed: RPM	1500	1800
Fuel Tank Capacity: litres (US gal)	350 (	(92.5)
Fuel Consumption: Prime I/hr (US gal/hr)	56.3 (14.9)	60.1 (15.9)
Fuel Consumption: Standby I/hr (US gal/hr)	61.2 (16.2)	64.0 (16.9)







Northern Ireland · Brazil · China · India · USA
With headquarters in Northern Ireland, FG Wilson operates through a Global
Dealer Network. To contact your local Sales Office please visit the FG Wilson
website at www.FGWilson.com



# **Engine Technical Data**

Tilysic	al Data				Air System		50 Hz	60 Hz
Manufac	cturer:		Pe	rkins	Air Filter Type:		Paper El	ement
Model:			1306C-	E87TAG4	Combustion Air Flo	DW:	·	
No. of C	ylinders/Alignme	ent:		n Line	m³/min (cfm)	-Standby:	14.9 (526)	20.2 (713)
Cycle:				troke		-Prime:	14.9 (526)	20.2 (713)
Induction	n:			ed Air To Air	Max. Combustion	Air Intake	(===,	(,
				e Cooled	Restriction: kPa (	in H₂O)	6.2 (25.0)	6.2 (25.0)
0 "					Radiator Cooling	_	()	()
_	Method:			ater	m³/min (cfm)	THE PROPERTY OF THE PROPERTY O	424.2 (14980)	E40 / /1070
	ng Type:			tronic	External Restriction	a to	424.2 (14980)	500.4 (1979
	ng Class:			528 G2			12E (0 E)	12E (0 E)
-	ssion Ratio:			.9:1	Cooling Air Flow:	Pa (III H <sub>2</sub> O)	125 (0.5)	125 (0.5)
-	ement: I (cu.in)		8.7 (	530.9)	Cooling System	~	50 Hz	60 Hz
	oke: mm (in)		116.6 (4.6	)/135.9 (5.4)	Cooling Syster	П	30 HZ	00 FIZ
	of Inertia: kg m		1.54	(5266)	Cooling System Ca	ipacity:		
Engine E	Electrical System				I (US gal)	L 2-17,	45.3 (12.0)	45.3 (12.0)
	-Voltage/Grou		24/N	egative	Water Pump Type:			
	tery Charger An	nps:		45	Heat Rejected to V		Centr	ııuyal
Weight:	kg (lb) - Dry:		671	(1479)	Lube Oil: kW (Btu			
	- Wet:		698	(1539)	Lube Oil. KW (Bill	-Standby:	96.0 (5459)	105.0 (597
Dorfor	manaa		50 Hz	60 Hz		-Standby. -Prime:		
Perior	mance		30 HZ	оо пи	Heat Radiation to		89.0 (5061)	98.0 (5573)
Engine S	Speed: RPM		1500	1800			07.0 (04.04)	
Gross Er	ngine Power: kW	/ (hp)	.000	.000	kW (Btu/min)	-Standby:	37.0 (2104)	40.0 (2275
	_	ndby:	228.5 (306.0)	246.8 (331.0)		-Prime:	35.0 (1990)	38.0 (2161
	-F	Prime:	209.1 (280.0)	224.4 (301.0)	Radiator Fan Load	: KVV (np)	10.3 (13.8)	17.4 (23.3)
BMEP: kPa (psi)  -Standby: 2099.0 (304.5) 1890.0 (274.1)				Cooling system designed to operate in ambient conditions up to 50°C (122°F).				
				Contact your local FG	Wilson dealer for p	ower ratings at specif	ic site conditions	
	-Prime: 1922.0 (278.7) 1718.0 (249.2)							
Regener	ative Power: kW		20.8	28.6	Lubrication Sy	stem		
			20.0	20.0	Oil Filter Type:		Spin-On, I	Full Flow
					Total Oil Capacity	I (IIS dal):	26.4 (	
FI C-					Oil Pan I (US gal):	1 (03 gai).	22.7 (	
Fuel Sy	ystem				Oil Type:		API-C	
Fuel Filte	er Type:	F	Replaceable Elem	ent	Cooling Method:		Wat	
	nended Fuel:		Class A2 Diesel		Cooming Welliou.		vvai	lei
	nsumption: I/hr (		Sidss AZ Diesei		Fulcaust Contac		E0.11-	/O.L.
	110%	100%	75%	50%	Exhaust Syster	n	50 Hz	60 Hz
	Load	Load	Load	Load	Silencer Type:		Leve	el 1
Prime					Silencer Model & 0	⊇ty:	SD10	
50 Hz	61.2 (16.2)	56.3 (14.9	9) 42.6 (11.3)	29.1 (7.7)	Pressure Drop Acro	OSS		
60 Hz	64.0 (16.9)	60.1 (15.9			Silencer System:		8.70 (2.569)	8.70 (2.569
00 112	04.0 (10.9)	00.1 (13.	9) 47.6 (12.6)	33.4 (0.0)	Silencer Noise Red	_	(=)	(=::
Standby					Level: dB		12	10
_					Max. Allowable Ba	ck	•	-
50 Hz		61.2 (16.2		31.4 (8.3)	Pressure: kPa (in.	Hg)	10.7 (3.2)	10.7 (3.2)
60 Hz		64.0 (16.9	9) 51.4 (13.6)	36.2 (9.6)	Exhaust Gas Flow:	_		. 5 (0.2)
(based c	n diesel fuel wit	h a specific	gravity of 0.85 an	d conforming to	m³/min (cfm)	-Standby:	44.5 (1572)	58.1 (2052
	, Class A2)	a specific	g. avily of 0.00 all	John Griffing 10	]	-Prime:	45.9 (1621)	59.2 (2091
					Exhaust Gas Temp		75.7 (1021)	J /. Z (ZU71
						-Standby:	508 (946)	117 (024)
					I	otaliaby.	500 (740)	447 (836)
						-Prime:	480 (895)	431 (808)

# **Alternator Performance Data**

	50 Hz				60 Hz				
Data Item	415/240V	400/230V 230/115V 200/115V	380/220V 220/110V	220/127V	480/277V 240/139V	380/220V 220/110V	240/120V 208/120V	230/115V	440/254V 220/127V
Motor Starting Capability* kVA	495	465	425	546	543	362	425	397	468
Short Circuit Capacity** %	300	300	300	300	300	300	300	300	300
Reactances: Per Unit									
Xd	2.784	2.997	3.321	2.477	2.606	4.140	3.470	3.737	3.100
X'd	0.132	0.142	0.158	0.117	0.124	0.196	0.165	0.178	0.147
X"d	0.080	0.086	0.095	0.071	0.075	0.119	0.099	0.107	0.089

# **Alternator Technical Data**

Physical Data		Operating Data	
Manufacturer:	FG WILSON	Overspeed: RPM	2250
Model:	LL5014H	Voltage Regulation (steady state) (%):	+/- 0.5
No. of Bearings:	1	Wave Form NEMA = TIF:	50
Insulation Class:	Н	Wave Form IEC = THF:	2.0%
Winding Pitch Code:	2/3 - 6	Total Harmonic Content LL/LN:	4.0%
Wires:	12	Radio Interference: Supression is in EN61000-6	line with European Standard
Ingress Protection Rating:	IP23	Radiant Heat: kW (Btu/min)	
Excitation System:	SHUNT	-50 Hz:	16.3 (927)
AVR Model:	R448	-60 Hz:	16.9 (961)

Reactances shown are applicable to prime ratings

\* Based on 30% voltage dip.

\*\* With optional Permanent Magnet generator or AREP excitation.

#### **Technical Data**

3 Phase Ratings and Performance at 50 Hz, 1500 RPM

3 Phase Ratings and Performance at 60 Hz, 1800 RPM

Voltage	Prime		Prime Standby		Prime Standby Voltage Prime		me	Standby		
	kVA	kW	kVA	kW		kVA	kW	kVA	kW	
415/240V	230.0	184.0	250.0	200.0	480/277V	240.0	192.0	265.0	212.0	
400/230V	230.0	184.0	250.0	200.0	220/127V	240.0	192.0	265.0	212.0	
380/220V	230.0	184.0	250.0	200.0	380/220V	239.0	191.2	263.8	211.1	
230/115V	230.0	184.0	250.0	200.0	240/120V	240.0	192.0	265.0	212.0	
220/127V	230.0	184.0	250.0	200.0	230/115V	240.0	192.0	265.0	212.0	
220/110V	230.0	184.0	250.0	200.0	440/254V	240.0	192.0	265.0	212.0	
200/115V	230.0	184.0	250.0	200.0	220/110V	239.0	191.2	263.8	211.1	
					208/120V	240.0	192.0	265.0	212.0	
					240/139V	240.0	192.0	265.0	212.0	

## **Definitions**

#### Standby Rating

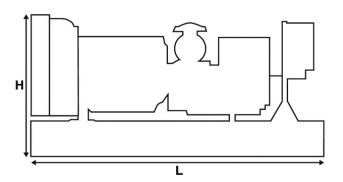
These ratings are applicable for supplying continuous electrical power (at variable load) in the event of a utility power failure. No overload is permitted on these ratings. The alternator on this model is peak continuous rated (as defined in ISO 8528-3).

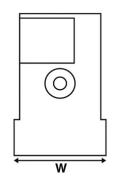
#### **Prime Rating**

These ratings are applicable for supplying continuous electrical power (at variable load) in lieu of commercially purchased power. There is no limitation to the annual hours of operation and this model can supply 10% overload power for 1 hour in 12 hours.

## **Standard Reference Conditions**

Note: Standard reference conditions 25°C (77°F) Air Inlet Temp, 100m (328ft) A.S.L. 30% relative humidity. Fuel consumption data at full load with diesel fuel with specific gravity of 0.85 and conforming to BS2869: 1998, Class A2.





# Weights and Dimensions

Weights: kg (l	b)		Dimensions: mm (in)
Net (+ lube oil)	2100 (4630)	Length	2960 (116.5)
Wet (+ lube oil & coolant)	2137 (4711)	Width	1003 (39.5)
Fuel, lube oil & coolant	2433 (5364)	Height	1718 (67.6)

# **General Data**

#### **Documents**

A full set of operation and maintenance manuals and circuit wiring diagrams.

## **Generating Set Standards**

The equipment meets the following standards: BS5000, ISO 8528, ISO 3046, IEC 60034, NEMA MG-1.22.

FG Wilson is a fully accredited ISO 9001 company.

## Warranty

All equipment carries full manufacturer's warranty. Extended warranty terms available. For details on warranty cover please contact your local dealer, or visit our website: www.FGWilson.com